CENTURY®

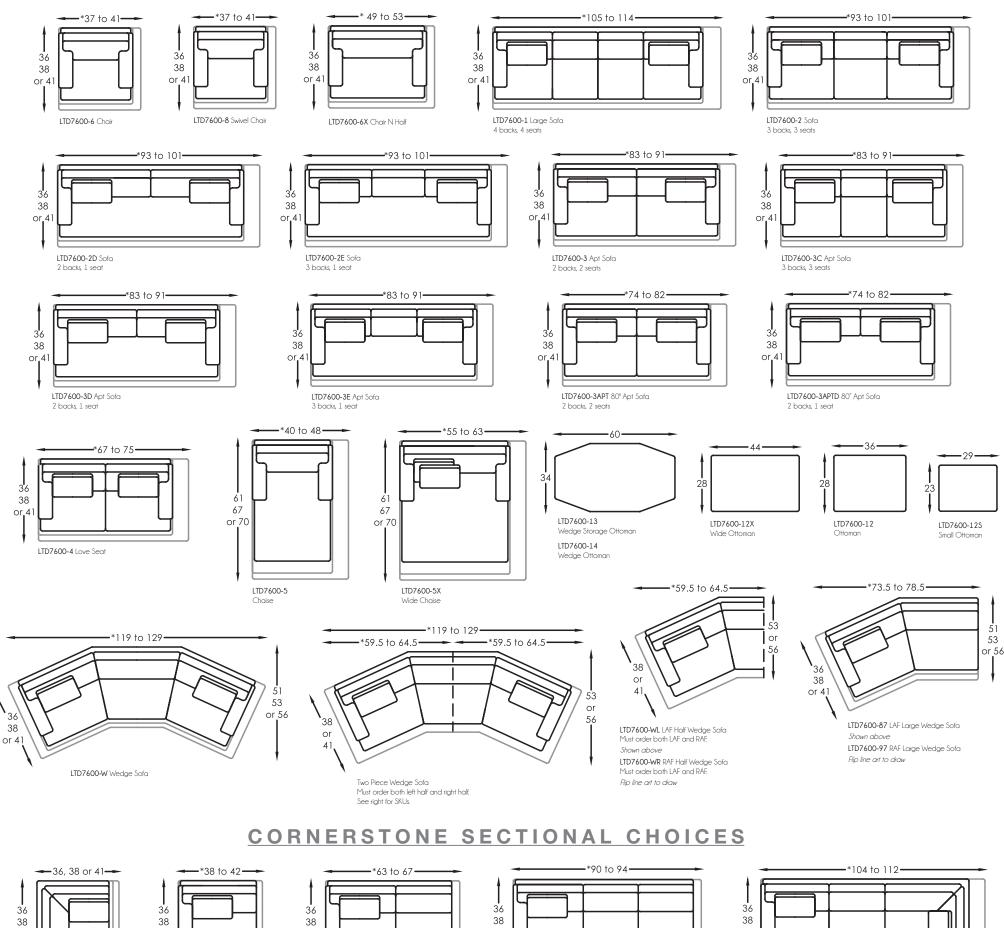
CUSTOMIZATION CHECKLIST



1 SELECT YOUR FRAME & FABRIC:

All Cornerstone frames are available as 36", 38" and 41" depths except the Sleeper Sofas, Sleeper Sectional pieces, Two Piece Wedge, Pods and Hex Sectionals. Keep in mind that certain arm choices may change the width of the piece you are creating. *Width varies based on arm selection. Please refer to pages 64 and 65 in the Cornerstone/Leatherstone catalog for Variable Width Chart by Arm.

CORNERSTONE STAND ALONE FRAMES







LTD7600-21 Corner Chai



Flip line art to draw



LTD7600-62 LAF Love Sea hown abo LTD7600-72 RAF Love Seat Flip line art to draw

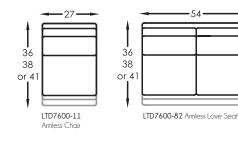


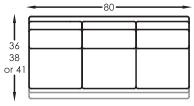
LTD7600-42 LAF Sofa shown abov LTD7600-52 RAF Sofa Flip line art to draw

or 41



LTD7600-43 | AF Corner Sofa Not available with Sleeper shown above LTD7600-53 RAF Corner Sofa Not available with Sleeper. Flip line art to draw





LTD7600-92 Armless Sofa

*37 to 41

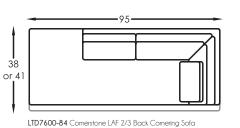
LTD7600-81 LAF Chaise

Flip line art to draw

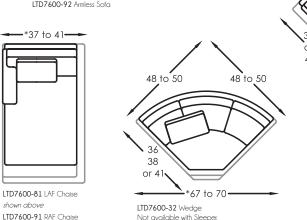
61

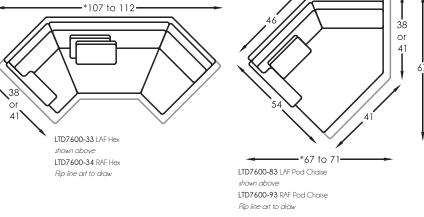
67

or 70



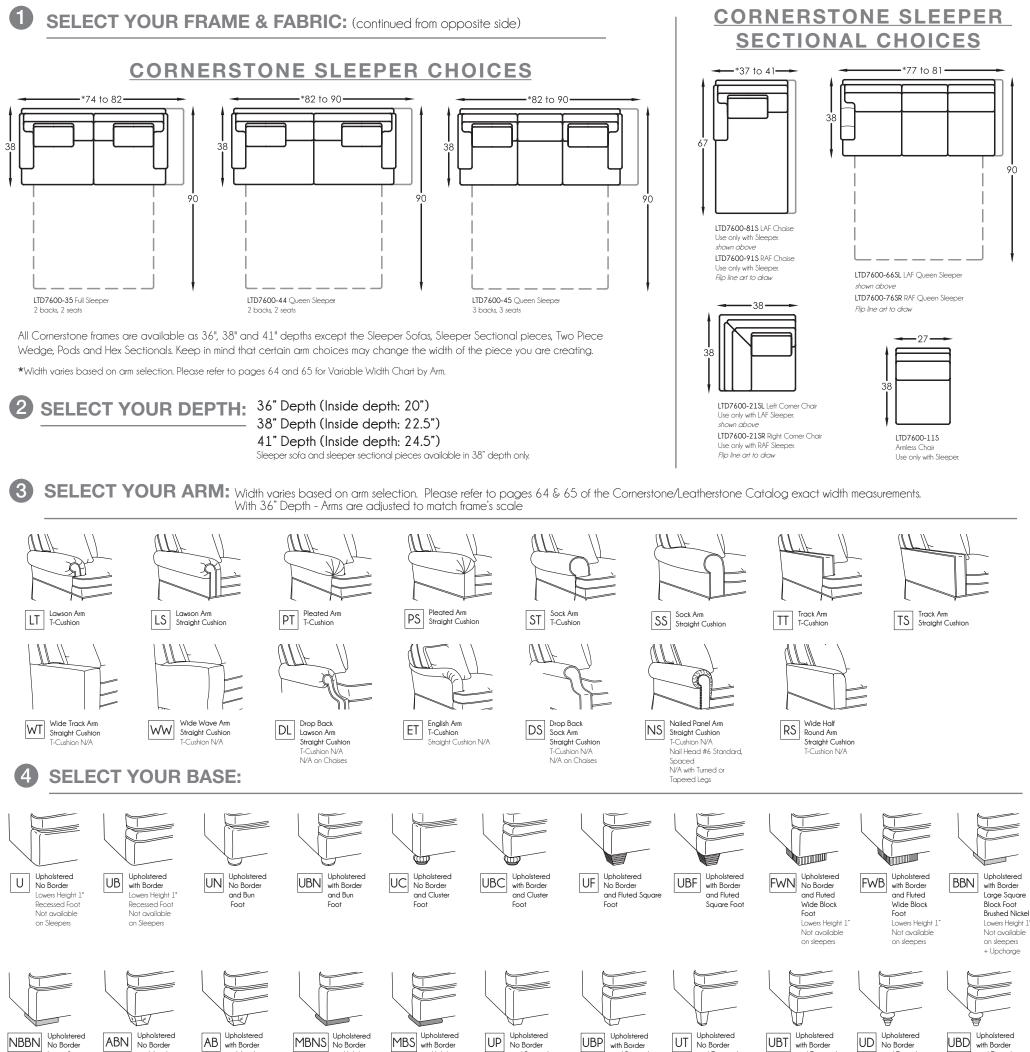
shown above LTD7600-94 Cornerstone RAF 2/3 Back Cornering Sofa Flip line art to draw





or 4

www.centuryfurniture.com



and Acrylic and Wide Sauare Foot Rounded Block Metal Silver Foot + Upcharge Lowers Height 1" Not available or sleepers sleepers + Upcharge

MBS with Border and Wide Rounded Block Metal Silver Foot Lowers Height 1" Not available on + Upcharge

UBP and Pyramid

with Border and Pyramid Foot

UT No Border and Tapered Foot

UBT with Border and Tapered Foot

UD No Border and Turned Foot

UBD with Border and Turned Foot



Foot

SELECT YOUR BACK: * Overall Back Rail Height is 38.5" when High Back option is selected. Back cushion height will not change. High Back not available in 36" depth.



Large Square

Brushed Nicke

Lowers Height 1

Not available

on sleepers

+ Upcharge

Block Foot



Loose Boxed Available in Semi-Attached

Loose Knife-Edge Available in Semi-Attached

and Acrylic

Sauare Foot

+ Upcharge

Loose Box Back Rounded Corners Available in Semi-Attached



Multi-Pillow Duraloft Not available



Not available in Track or Wide Half Round Arms

Tight Boxed

ack and Wide Half Round Arm:



* Hiah Back Multi-Pillow Not available on sleepers Duraloft Not available

*When High Back is selected it adds 4" to overall depth.



* High Back Loose Boxed Not available on sleepers High back-attached back N/A

*When High Back is selected it adds 4" to overall depth.



* Hiah Back Loose Knife-Edae Not available on sleepers *When High Back is selected it adds 4" to overall depth.



* Hiah Back Loose Boxed Rounded Corners Not available on sleepers *When High Back is selected it adds 4" to overall depth.

6 SELECT YOUR EDGE. Self-Welt Seats and Backs (Standard), Saddle Stitched Weltless (Optional) Top-Stitch (Optional)

Non-T Back

Loose Box, Loose Knife Edge or Semi-Attached

7 SELECT YOUR SEAT CUSHION FILL. Spring Down Medium (Standard)

only

8 SELECT YOUR BACK CUSHION FILL. Fiber Down (Standard)

Duraloft - Optional (Firmer, but more resilient) Duraloft (Standard with High Back option)

9 SELECT YOUR FINISH. #401 Coddington (Standard)

See pricelist for all additional options.

www.centuryfurniture.com